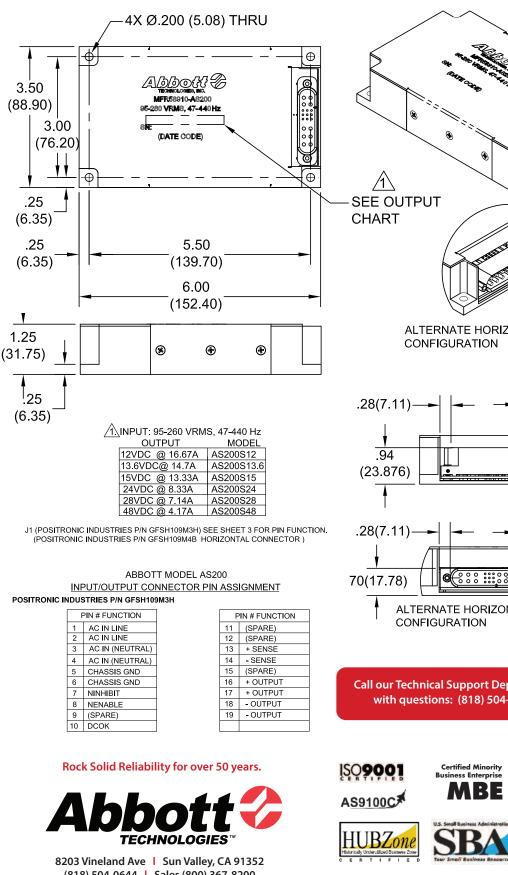
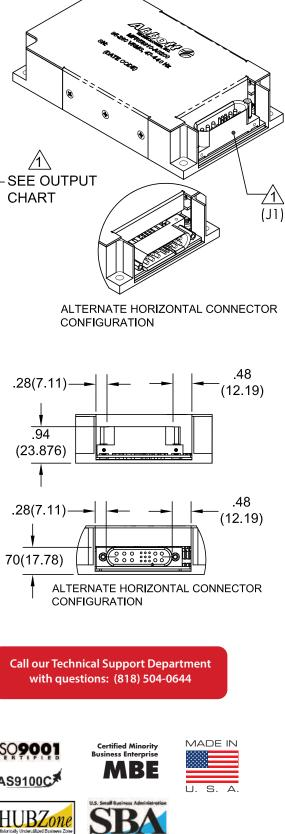
- AS200 MECHANICAL DRAWING



(818) 504-0644 | Sales (800) 367-8200 Technical Support (818) 504-0644

AbbottTechnologies.com

©2017 Abbott Technologies, Inc. AT 2987B 6/2017



SBA Certified Woman-Owned Minority Business Enterprise (MBE) HUBZone Certified ISO9001 and AS9100 Certified

QPL Certified products

NAICS Codes: 334416, 334419, 335311, 335999 DUNS: 36-065-1954 Cage Code: 58910

WHEN RELIABILITY IS IMPERATIVE™



AM200

AM200/AS200 200 Watt AC-DC Switchers

Features:

- Power Factor Correction
- Compliant with MIL-STD-461, CE101, and CE102
- Meets MIL-S-901 (High Impact Shock)
- Meets applicable MIL-STD-810
- AM200 fully sealed to meet IP65 (Optional connectors available to meet IP67)



AS200

Options available:

- Droop (Zero Wire) Current Sharing - Internal ORing Diode

AM200 / AS200 SPECIFICATIONS



For Extreme Environments

- Power Factor Correction
- Compliant with MIL-STD-461, CE101, and CE102
- ✓ Meets MIL-S-901 (High Impact Shock)
- ✓ Meets applicable MIL-STD-810
- ✓ AM200 fully sealed to meet IP65 (Optional connectors available to meet IP67) **Options:** Droop (Zero Wire) Current Sharing & Internal ORing Diode



AC Input:

95-260 VAC, 47-440Hz, Single Phase, Power Factor Corrected. Meets MIL-STD-1399, Section 300, Type 1 Requirements (Spike Voltage Test)

Efficiency: 80% Minimum (88% Typ; 28 VDC Model at 100% Load)

Line Regulation: +1% of Nominal over the Full Range of Line Input Voltage

Load Regulation: $\pm 1\%$ for Change from No Load to Full Load

Ripple and Noise: Peak-to-peak combined Ripple and Noise does not exceed 2% of Nominal on the Output Measured with a 20MHz bandwidth

Temperature Range: Storage, Transport and Handling: -50°C to + 85°C **Baseplate Temperature:** -40°C to +70°C with no Power Derating

Model Family (AM200 or AS200 - 200 Watt Output)

Blank = Vertical Connector (Standard) or \mathbf{H} = Horizontal Connector (AS200 only)

S = Standard Connector (Unit meets IP65 on AM200 only)

Voltage Output (see chart to right for Voltage options and Max Current)

Model Number System

AS200 S 28

Overtemperature Protection: Output shut down if maximum case temperature limit is exceeded

Isolation: Input to Output: 1500 VDC 1500 VDC Input to Case: Output to Case: 500 VDC

Short Circuit Protection:

Each unit is completely protected against a short circuit of any duration. The current limit circuit nominally set at 120% of full load to reduce voltage. The output voltage automatically restores to normal when the short is removed.

Remote Error Sensing: Standard

Control Features: INHIBIT, ENABLE (TTL LOW = TRUE)

Built-in Test Feature: Output Fault Alarm (TTL Low = FAULT)



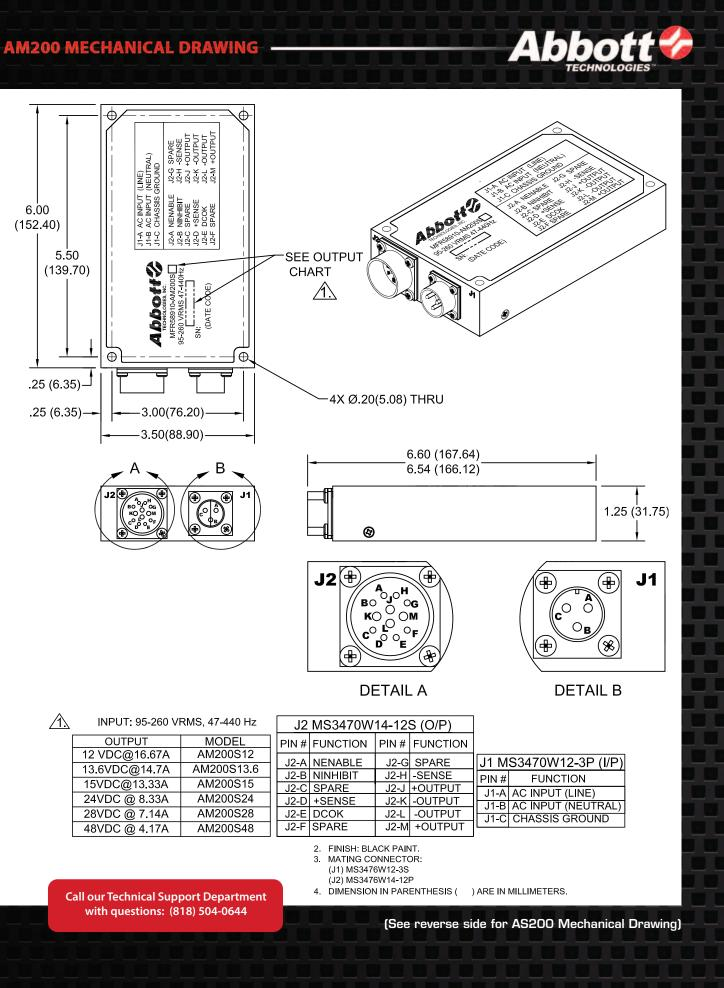
Reliability: MTBF 236,072 calculated per MIL-HDBK-217Fn.2/25C/Full Load Ground Benign

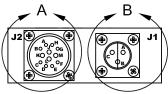
Electromagnetic Compatibility: Meets the following MIL-STD-461 requirements: CE101, CE102

Outline Dimensions: Refer to Mechanical drawings on opposite and back page

Weight: 2.5lbs max (1.7lbs max for AS200)

Environmental Conditions: Shock Test: Unit meets MIL-S-901 requirements (lightweight) Vibration Test: Unit meets MIL-STD-167, Type 1 requirements Humidity Test: Power supply operates without any evidence of degraded performance in non-condensing relative humidity up to 95%





Λ	INPUT: 95-260 VRMS, 47-440 Hz		
	OUTPUT	MODEL	PIN #
	12 VDC@16.67A	AM200S12	J2-A
	13.6VDC@14.7A	AM200S13.6	J2-P
	15VDC@13.33A	AM200S15	J2-C
	24VDC @ 8.33A	AM200S24	J2-C
	28VDC @ 7.14A	AM200S28	J2-E
	48VDC @ 4.17A	AM200S48	J2-F

Maximum Current Output Rat	Ing
----------------------------	-----

	Output Voltage	Max Current
	12V	16.66A
	13.6V	14.7A
	15V	13.33A
-	24V	8.33A
	28V	7.14A
	48V	4.17A

Example as shown above: AS200 - 200 Watt Output with Standard Connector, 28 Volt, Vertical Connector

 $\mathbf{M} =$ Fully Sealed Waterproof Connector (Unit meets IP67 on AM200 only)

Any specifications subject to change without notice