

# Tuffy<sup>®</sup> Liquid Level Controls with Pneumatic Switch

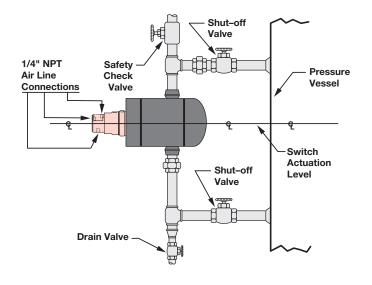
### DESCRIPTION

The Magnetrol<sup>®</sup> Pneumatic Tuffy<sup>®</sup> Liquid Level Switch is designed for horizontal mounting in a tank or vessel through threaded or flanged pipe connections. The single pneumatic switch mechanism is used for high or low level alarm or control applications.

# FEATURES

- All 316 SS wetted components
- Cage pressures to 2200 psig (151 bar)
- NACE and/or ASME B31.3 construction
- Specific gravity as low as 0.40
- 2" NPT mounting
- Process temperatures from -40 to +300 °F (-40 to +149 °C)

## TYPICAL INSTALLATION





# OPTIONS

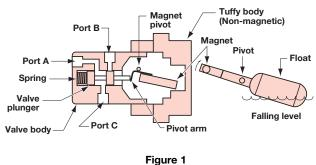
- Commercially constructed external cage with two 1" NPT top and bottom connections
- ANSI flanges
- NACE or ASME B31.3 external cage with two 1" NPT top and bottom connections available. Consult factory

# APPLICATIONS

- Sour service (NACE)
- High/low alarm
- Day storage tanks
- Clean liquids
- Process vessels

# PRINCIPLE OF OPERATION

Figures 1 and 2 illustrate the simple Magnetrol<sup>®</sup> operating principle. Switching action is obtained through the use of a magnet which is attached to a float and a switching mechanism. These two basic component assemblies are separated by a non-magnetic, pressure tight barrier



Low Level

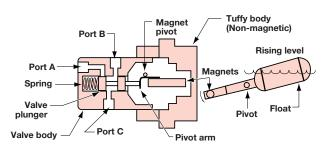


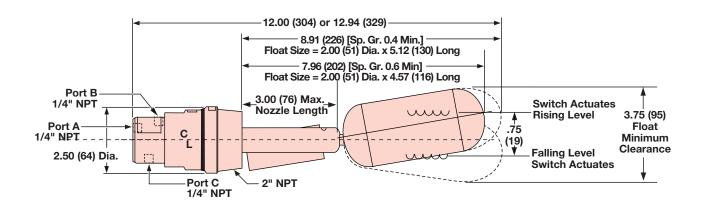
Figure 2 High Level

|      | 3-way   |         |          |          | 2-way  |        |
|------|---------|---------|----------|----------|--------|--------|
| Port | N.O.    | N.C.    | Diverter | Selector | N.O.   | N.C.   |
| А    | Inlet   | Exhaust | Outlet   | Inlet    | Inlet  | Plug   |
| В    | Exhaust | Inlet   | Outlet   | Inlet    | Plug   | Inlet  |
| С    | Outlet  | Outlet  | Inlet    | Outlet   | Outlet | Outlet |

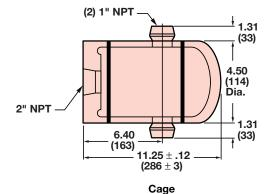
Note: Orientation of ports may vary from unit to unit.

#### DIMENSIONAL SPECIFICATIONS

#### PNEUMATIC SWITCH MODELS

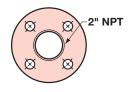


#### **Optional accessories**

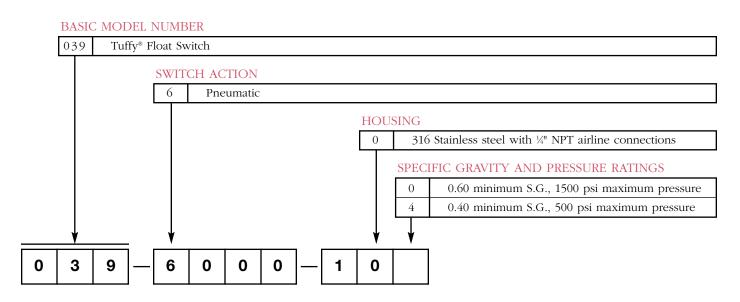


0.56 (14) Dia. Holes [4] on 3.62 (92) B.C. ↑ (3.50 (89) ↓ (3.50 → (89)

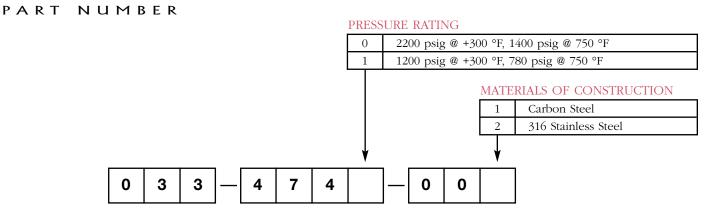
Square Flange Flange Part No. 04-6804-001 Flange Rating: 250 psig @ +400° F (17 bar @ +204° C)



ASME Flange (Consult factory when ordering)



#### CHAMBER



# MECHANICAL SPECIFICATIONS

| Pressure:                         | 0.6 SG 1500 psig at +300 °F (103 bar at +149 °C)            |  |  |  |
|-----------------------------------|---|--|--|--|
|                                   | 0.4 SG 500 psig at +300 °F (34 bar at +149 °C)              |  |  |  |
| Process Temperature:              | -40 to +300 °F (-40 to 149 °C)                              |  |  |  |
| Ambient Temperature:              | Max. 100 °F (38 °C) with maximum process temperature        |  |  |  |
| Pneumatic Switch Supply Pressure: | Vacuum to 200 psig (13.8 bar) maximum                       |  |  |  |
| Maximum Leakage Rate:             | 0.5 SCFH (0.015 SCMH @ 100 psig (6.9 bar))                  |  |  |  |
| Minimum Air Flow:                 | 2.0 SCFM (0.06 SCMM @ 100 psig (6.9 bar))                   |  |  |  |
| Specific Gravity:                 | 0.6 minimum or 0.4 minimum                                  |  |  |  |
| Materials of Construction:        | 316/316L SS wetted components including NACE and ASME B31.3 |  |  |  |
| Housing:                          | 316 stainless steel   |  |  |  |
| Cage (optional)                   | Carbon steel or stainless steel *                           |  |  |  |
| Cage Rating                       |   |  |  |  |
| Schedule 80                       | 2200 psig at +300 °F (151 bar at +149 °C)                   |  |  |  |
| Schedule 40                       | 1200 psig at +300 °F (83 bar at +149 °C)                    |  |  |  |

\* NACE or ASME B31.3 external cage available. Consult factory.

#### DESCRIPTION



The quality assurance system in place at MAGNETROL guarantees the highest level of quality throughout the company. Magnetrol is committed to providing full customer satisfaction both in quality products and quality service. The MAGNETROL quality assurance system is registered to ISO 9001 affirming its commitment to known international quality standards providing the strongest assurance of product/service quality available.

#### DESCRIPTION



All MAGNETROL electronic level and flow controls are warranted free of defects in materials or workmanship for five full years from the date of original factory shipment. If returned within the warranty period; and, upon factory inspection of the control, the cause of the claim is determined to be covered under the warranty; then, MAGNETROL will repair or replace the control at no cost to the purchaser (or owner) other than transportation.

MAGNETROL shall not be liable for misapplication, labor claims, direct or consequential damage or expense arising from the installation or use of equipment. There are no other warranties expressed or implied, except special written warranties covering some MAGNETROL products.



705 Enterprise Street • Aurora, Illinois 60504-8149 • 630-969-4000 • Fax 630-969-9489 info@magnetrol.com • www.magnetrol.com

Copyright © 2016 Magnetrol International, Incorporated. Performance specifications are effective with date of issue and are subject to change without notice.

Magnetrol & Magnetrol logotype are registered trademarks of Magnetrol International.

BULLETIN: 44-109.4 EFFECTIVE: September 2016 SUPERSEDES: May 2007