AIR PUMP

Hydraulic PA17 Series

17 cu. in./min. Two Speed

U M P

ROTARY-STYLE AIR MOTOR. USE WHERE AIR IS PREFERRED SOURCE OF ENERGY, WHERE ELECTRICITY IS UNAVAILABLE OR SPARKS ARE A CONCERN.

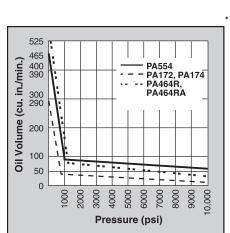
• Two-speed operation for high speed cylinder advance.

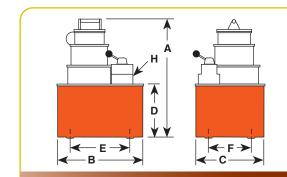
Durable two gallon thermoplastic reservoir. (Metal reservoir conversion kits are available.)
Features air motor capable of starting under full load.



The PA17 used with a flange spreader








Pump No.	A (in.)	B (in.)	C (in.)	D (in.)	E (in.)	F (in.)	H (in.)	Max. Pressure Output (psi)	0 (psi)	Oil De 100 (psi)	el. * (cu. in 1,000 (psi)	./min. @) 5,000 (psi)	10,000 (psi)
PA172	14 ¹ /8	11¾	9 ¹ / ₄	7	7 ¹ /8	5 ¹ /8	³ ∕8 NPTF	10,000	290	240	24	23	17
PA174	14 ¹ /8	11¾	9 ¹ / ₄	7	7 ¹ /8	5 ¹ /8	³ ∕ ₈ NPTF	10,000	290	240	24	23	17

* Typical delivery. Actual flow will vary with field conditions.





					Air Supply	Reservoir		
For use with Cyl. Type	Description	Order No.	Valve No.	Valve Function	Req'd (psi)	Cap. (gal.)	Usable (cu. in.)	Prod. Wt (lbs.)
Single-Acting	Base model pump with 2 gallon thermoplastic reservoir.	PA172	9517, 2-way	Advance/Return*	40-120	2	295	40
Single- and Double Acting	PA172, except has 9500 valve for use with single- or double-acting cylinders.	PA174	9500, 4-way	Advance Hold Return*	40-120	2	295	41

Note: Requires 20 cfm at 80 psi shop air pressure at the pump. dBA 85/90 at 10,000 psi.

* Holds pressure in advance position when valve motor is shut off, in return position with motor running. Pump will build pressure when motor is shut off, oil returns to reservoir.