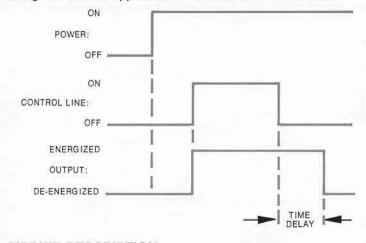


QPL-approved timers designed specifically to meet high accuracy and reliability requirements in a wide range of military applications such as aircraft, missile, aerospace, naval, ordnance and ground support installations.

### TIMING ACTION

Fixed time delays, available from 0.10 to 300 seconds. Timing action is Delay-On-Drop-Out (Release). With input power applied, the output will energize upon application of the control line voltage. Removal of the control line power will initiate the timing action permitting the output to de-energize upon completion of the preset time cycle. The output will remain deenergized until re-application of the control line function.



### CIRCUIT DESCRIPTION

These time delay units utilize an electronic timing module in conjunction with a hermetically sealed, QPL miniature output relay. The timing module consists of an RC timing network, a transistorized gate circuit, resistor bias network and a transient suppression circuit.

### **PROVEN RELIABILITY**

Our relays have proven exceptional reliability and performance since 1957. The extremely conservative performance and extended life expectancy ratings of BC Systems Timers exceed those associated with other timer circuits and have resulted in unequaled service records of high reliability and accurate performance.

### **SOLID STATE TIMING CIRCUIT**

The timing circuit used in these Series 93410 timers does not employ any moving parts, does not deteriorate with use and is not prone to wear. High performance is maintained through-out the extended service life rating. Finest components including silicone semiconductors and tantalum timing capacitors are used. A warm up period is not required. Additional design features include zener input regulation and electronic latching of the output relay.

# PROTECTED AGAINST EVIRONMENTS TRANSIENT AND VOLTAGE VARIATIONS

These hermetically sealed timers will not be damaged by the shock, vibration, or environmental extremes encountered in military applications. Timing is not affected by voltage variations and the circuit will function properly while subjected to transients.

## MEETS OR EXCEEDS MIL SPECS

Series 93410 time delay relays have been QPL-approved and meet of surpass all requirements of MIL-R-5757, MIL-STD-242, MIL-E-5400, and MIL-R-83726/8.

BC Systems Inc. 200 Belle Mead Rd

200 Belle Mead Rd., Setauket N.Y. 11733

(631)-751-9370 Fax (631)-751-9378

www.bcpowersys.com

# SPECIFICATIONS Series 93411 TIME DELAY RELAYS

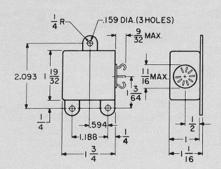
		Delay-On-Drop-Out (DODO)	RECYCLING	BEFORE TIME OUT: Control power must remain off at least 25 msec. or 1% of the nominal time delay, whichever is greater, after which reapplication of control power for 25 msec. min. will recycle the timer with a loss in
	TIME DELAY	Fixed values from 0.100 to 300 seconds. See tabulation under "ORDERING IN- FORMATION" below.		
	TIMING ACCURACY	±10% of the nominal value under all combinations of input voltage and output extremes.		timing no greater than 10%.  AFTER TIME OUT: Reapplication and subsequent removal of control power will recycle the timer. Control power
	PULL-IN TIME	10 milliseconds, max.		must be applied for 25 msec. or 1% of the total time delay, whichever is great- er, to insure a loss in timing accuracy of no greater than 10%.
	INPUT VOLTAGE	26.5VDC nominal; range 18 to 31VDC.		
	TRANSIENT PROTECTION	MIL-STD-704A, per Fig. 9, Limit 1 for Category B Equipment.	OPERATING TEMPERATURE	-65°C to $+125$ °C (Class B).
	POLARITY PROTECTION	The timer will be inoperative during, and undamaged by, reversal of the input polarity.	SHOCK RATING	No opening of closed contacts in excess of 10 microseconds, 50 g's.
			VIBRATION RATING, SINE	10-80 Hz at 0.06" peak DA, 80-3000 Hz at 20 g's.
	CURRENT DRAIN	110 milliamperes maximum, with nominal input voltage at 25°C.	ACCELERATION RATING	50 g's steady state.
			WEIGHT	4 ounces, max.
	OUTPUT RELAY	In accordance with MIL-R-5757/9 (High level type).	TERMINAL STRENGTH	$3 \pm 0.5$ pounds pull.
	CONTACT ARRANGEMENT	DPDT (2 form C).	FINISH	F #107 Bright Nickel QQ-N-290 Class 2, Copper flash, plus type III Bright KS 0.0004 Nickel.
	CONTACT BATING	NG		0.0004 NICKEI.
			MIL SPECS	Meet or surpass all requirements of MIL-R-83726/8, MIL-R-5757, MIL-STD-242, MIL-E-5400 and MIL-Q-9858A.
	CONTACT BOUNCE	2 milliseconds, max.		242, MIL-E-3400 and MIL-Q-3636A.
	CONTACT LIFE	100,000 operations, min.	CDECIAL TYPE VARIATIO	ONE
	DIELECTRIC STRENGTH	350 volts rms, 60 Hz, between all	SPECIAL TYPE VARIATIONS  BC System's experience and familiarity with transistorized timers permits	

BC System's experience and familiarity with transistorized timers permits many special variations and options including: Adjustable Timing — Solid State or Different Relay Outputs — Packaging or Configuration Changes — Other Logics — Various Input Voltages — Better Accuracy — Extended Temperature and Environments—Extreme Transients—NASA Specifications.

## **DIMENSIONS**

(High Altitude)

INSULATION RESISTANCE...

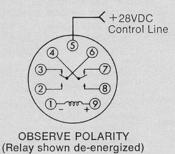


### WIRING DIAGRAM

mutually insulated parts.

mutually insulated parts.

1000 megohms at 500VDC between all



# ORDERING INFORMATION

A complete part number consists of the basic Series (93411) or Specification (M83726/8) followed by a 4-digit dash number that denotes the desired fixed time delay.

### **EXAMPLES:**

BC Systems Number	MIL Number	Time Delay
93411-1000	M83726/8-1000	100 msec.
93411-1001	M83726/8-1001	1 sec.
93411-1003	M83726/8-1003	100 sec.

NOTE—The first 3 digits of the dash number are significant digits expressed in milliseconds. The 4th digit is a multiplier.

# **BC Systems Inc.**

200 Belle Mead Rd., Setauket N.Y. 11733 (631)-751-9370 Fax (631)751-9378

www.bcpowersys.com