# **CIRUS**



**UPT-6011** 

# Replacement instruction





The new CIRUS temperature controller UPT-6011 (after date of manufacture 04/2016) was fitted with a more powerful processor to enable new functionalities. Furthermore new features and interfaces were integrated and an approval for the American and Canadian market is existing. The UPT-6011 in his actual version is downwardly compatible to the previous models, except the terminal assignment. Thus it is possible to integrate the controller as an alternative in existing machines.

The following section describes the changes of the new generation:

## Unit connection

#### 1. Select the unit

The line voltage for the UPT-6011 can be selected in the range of 110 VAC to 415 VAC. A distinction between 230 VAC and 400 VAC line voltage is no longer necessary.

Line voltage	Art. No.	Art. No.
230 VAC	7601102	7601100
400 VAC	7601103	

### Description of the terminal block:





Terminal for the units with Art. No. 7601102 7601103

Terminal for the unit with Art. No. 7601100

#### 2. Terminal assignment

The 24VDC supply voltage were laid from the terminals 20 and 19 to the terminals 5 and 7. The separate 2-pin terminal block (for pin 19 and 20) therefore no longer exists.

The terminal block for the power supply (pin 1 to 4) is UL-listed and mechanically no more compatible to the previous terminal block. However the terminal assignment remains unchanged.

#### 3. Required components:

Trouble-free operation of the UPT-6011 is only guaranteed in combination with the following components:

- PEX-W3: current transformer without UL Art. No. 885105
- PEX-W4: current transformer with UL Art. No. 885106
- LF-06480: line filter 6A, 480 VAC with UL Art. No. 885500
- LF-35480: line filter 35A, 480 VAC without UL Art. No. 885506


In order to avoid malfunctions, the UPT-6011 is only allowed to be operated with the specified components.











# **New functionalities**


- A micro-USB interface is direktly available. The UPT-6011 can be connected directly th a PC, to facilitate maintenance and startup with the visualisation software ROPEX Visual<sup>®</sup>. The CI-USB-1 is no longer necessary.
- The integrated webserver provides information of the unit, state of communication, error messages, errorlist and configuration files.
- Multiple AUTOCAL-parameters (up to 8 channels) enable a quick change of different sealing tools.
- The extension of the communication protocol enables the selecting of the AUTOCAL-parameters in the section of the I/O-data.
- The parameter data were extended to determine individual values for the different AUTOCAL-channels.
- The EDS-file was extended about the new functionalities (ROPEX\_UPT-6011\_V2\_1.eds). The previous EDS-file (ROPEX\_UPT-6011\_V1\_1.eds) can be used furthermore if the version control in the hardware configuration of the EtherNet/IP-scanners is deactivated.

### Certification

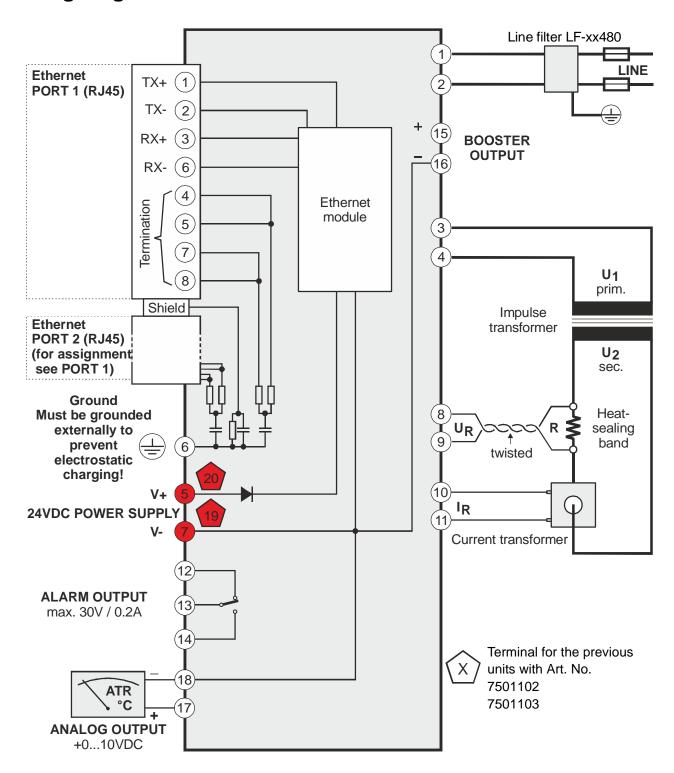
- Certification according to the EtherNet/IP-Conformance Composite Test CT12, File Number 11035.02
- Approval for the American and Canadian market by the cerification of the UL (Underwriters Laboratories).



Page 2 UPT-6011



# Wiring diagramm of the UPT-6011



UPT-6011 Page 3